This **Supplier Quick Guide** shows you how to...

REGISTER WITH VESTAS IN ARIBA

...in four simple steps

1 Access the registration form

Fill in the registration form

Add bank details


Complete and submit registration



1. ACCESS THE REGISTRATION FORM

Step-by-step

- 1. You will receive an invitation email from the Ariba Administrator: mailto:no-reply@eusmtp.ariba.com.
- In the email, click on the 'click here' link.
- 3. You are directed to a page where you will be asked to log in.



Tips & Tricks

- You may also check your spam inbox if you are not able to see any email in your primary inbox.
- If you have not already created an Ariba account, select 'Sign up' in step 3.





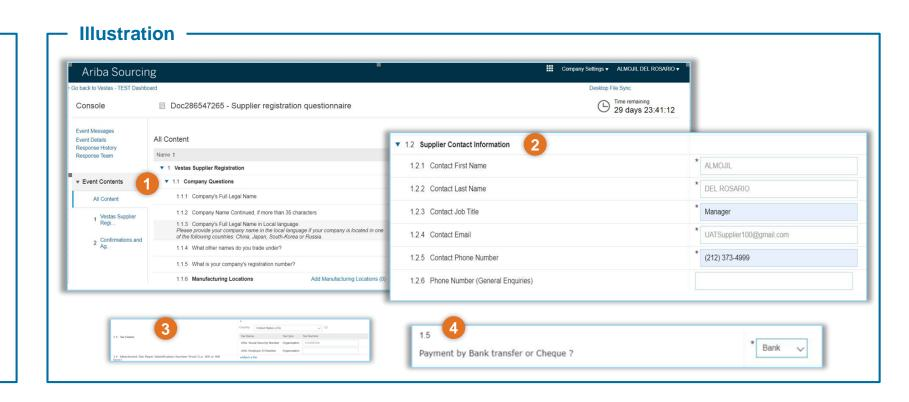
Classification: Public

2. FILL IN THE REGISTRATION QUESTIONNAIRE

Step-by-step

Start to fill out the Vestas Supplier Registration Questionnaire, including:

- Company questions
- 2. Supplier contact information
- 3. Tax details and tax form
- 4. Payment Type (bank transfer or cheque)



Tips & Tricks

• You will be directed to the registration questionnaire directly, once you have created your Ariba Account.

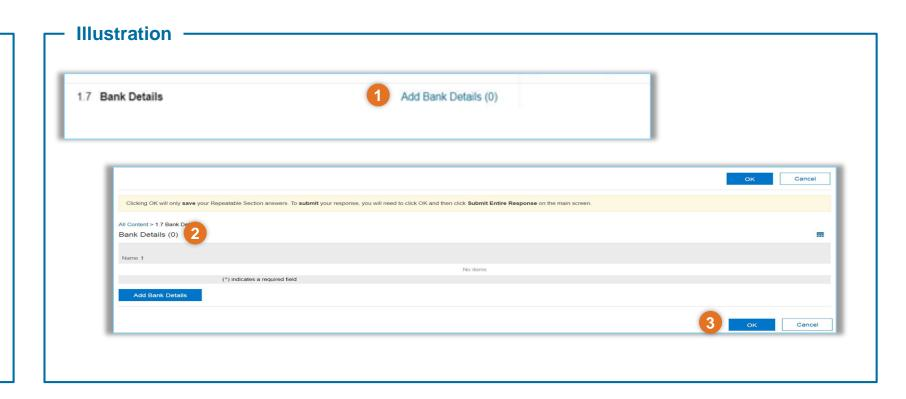




3. ADD BANK DETAILS

Step-by-step

- Click on 'Add Bank Details' to provide your banking information.
- You will be directed to a separate page, where you click on 'Add Bank Details'.
- Provide your bank information and attach the required file. Click 'OK' once done.



Tips & Tricks

- Depending on your selected payment type, banking details view may change.
- (*) indicates a required field.

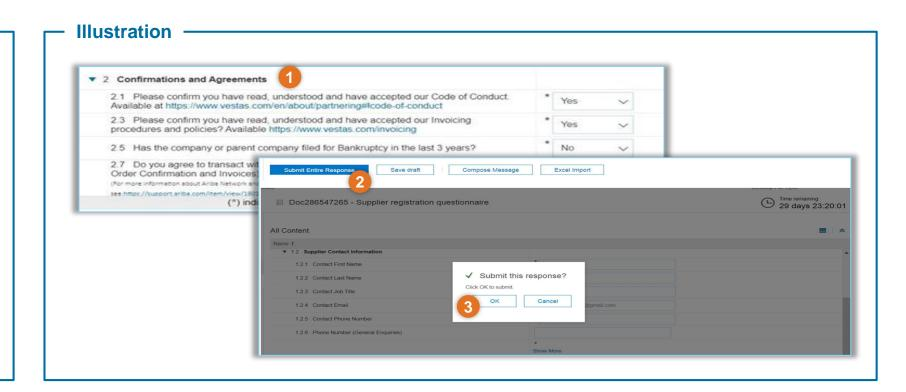




4. COMPLETE AND SUBMIT REGISTRATION

Step-by-step

- When you have provided your bank information, you are returned to the 'Confirmations and Agreements' section in the registration form.
- Once you are done completing the required fields, click on 'Submit Entire Response'
- Click 'OK' to close and confirm the process.



Tips & Tricks

- You will get an email notification once you successfully submitted the registration.
- Your registration is subject for review and approval by Vestas. You will receive an email notification if you need to revise or edit your registration.





NEED HELP?

Support is available!



For **questions or technical support** please contact the <u>Vestas SSC Ariba team</u>



For **information and guides** from the Digital Procurement program in Vestas, visit our <u>website</u>



For general **Ariba resources**, visit the <u>Ariba Supplier Portal</u>

